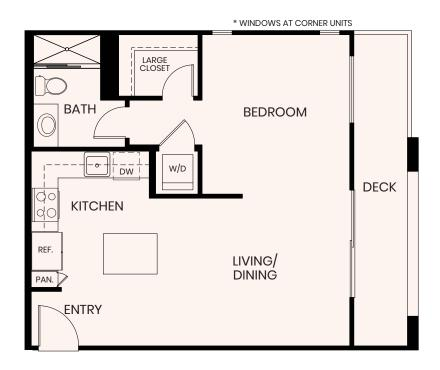


Plan S

STUDIO • 1 BATH Approx. 577 Sq. Ft.



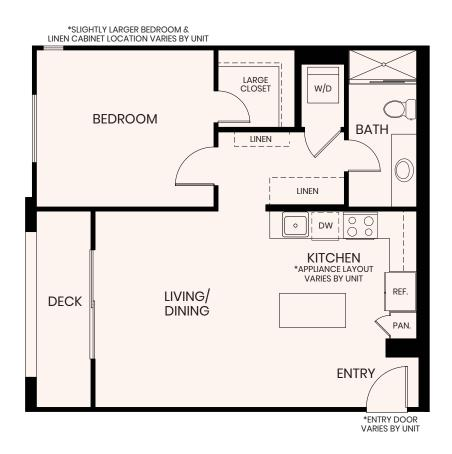






Plan A1

1 BEDROOM • 1 BATH Approx. 668-687 Sq. Ft.





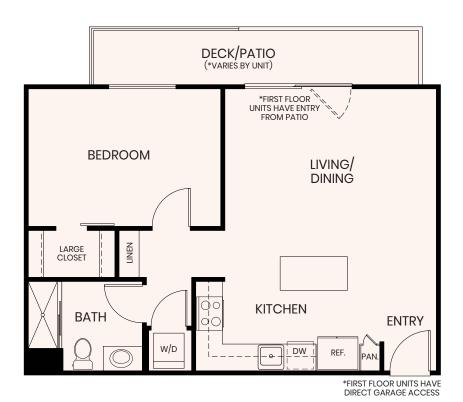




Plan A2

1 BEDROOM • 1 BATH Approx. 698-702 Sq. Ft.

*Some units offer reversed floorplans of entire unit.





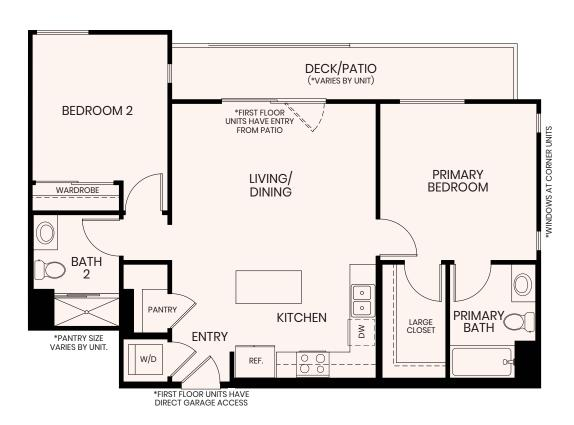


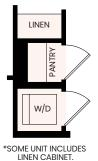




Plan B1

2 BEDROOM • 2 BATH Approx. 894 Sq. Ft.









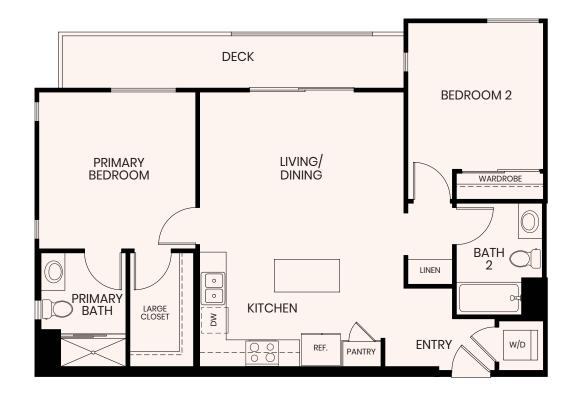






Plan B2

2 BEDROOM • 2 BATH Approx. 896 Sq. Ft.











Plan C

3 BEDROOM • 2 BATH Approx. 1,065 Sq. Ft.









