

Plan B

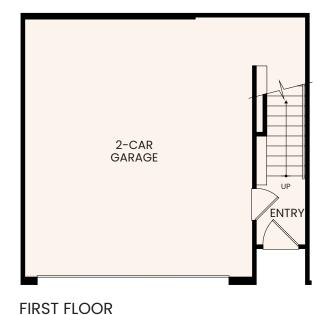
2 BEDROOM + DEN • 2.5 BATH Approx. 1,168 Sq. Ft.

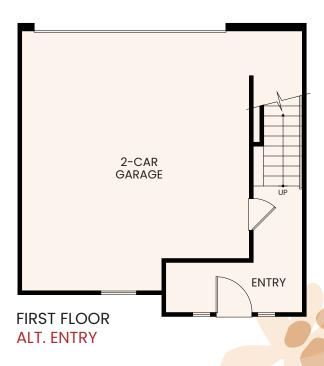
SOME UNITS OFFER REVERSED FLOOR PLAN OF ENTIRE UNIT





SECOND FLOOR





2451 Mason Drive, San Diego, CA 92154 619-489-1255 MasonAtEpoca.com









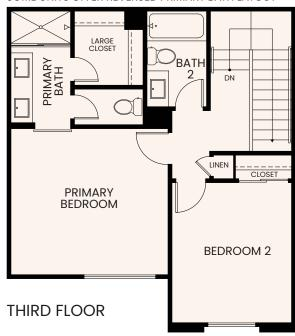
Plan C1

3 BEDROOM • 2.5 BATH Approx. 1,168-1,176 Sq. Ft.

> SOME UNITS OFFER REVERSED FLOOR PLAN OF ENTIRE UNIT

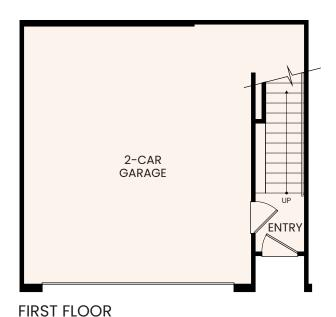
SOME UNITS OFFER REVERSED PRIMARY BATH LAYOUT





SECOND FLOOR





2-CAR GARAGE **ENTRY** FIRST FLOOR **ALT. ENTRY**

2451 Mason Drive, San Diego, CA 92154 619-489-1255 MasonAtEpoca.com





Plan C2

3 BEDROOM • 3 BATH Approx. 1,281 Sq. Ft.

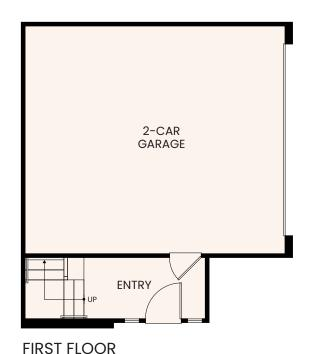
SOME UNITS OFFER REVERSED FLOOR PLAN OF ENTIRE UNIT



PRIMARY BATH PRIMARY BEDROOM LARGE CLOSET LINEN CLOSET BEDROOM 2 BATH

THIRD FLOOR

SECOND FLOOR



2-CAR GARAGE **ENTRY** UP FIRST FLOOR

ALT. GARAGE

2451 Mason Drive, San Diego, CA 92154 619-489-1255 MasonAtEpoca.com



